
WELCOME TO THE CAIRNS DOMESTIC AIRPORT

PLEASE FOLLOW THIS STEP-BY-STEP GUIDE TO REACH THE SHUTTLE BUS PICK-UP LOCATION.



Step 1: EXIT the terminal following signs to the INTERNATIONAL TERMINAL.






Step 2: As you exit the terminal you will notice a **BLUE** line on the ground. Follow this until you reach the **COURTESY VEHICLES & RIDESHARE PICKUP** location.





Step 3: Following the **BLUE** line turn **RIGHT** and continue towards the **COURTESY VEHICLES & RIDESHARE** location.






Step 4: Following the **BLUE** line turn **LEFT** and continue towards the **COURTESY VEHICLES & RIDESHARE PICKUP** location.





Step 5: Continue STRAIGHT following the **BLUE** line towards the **COURTESY VEHICLES & RIDESHARE PICKUP** location.





Step 6: Following the **BLUE** line turn **RIGHT** at the **COURTESY VEHICLES & RIDESHARE PICKUP** sign.





Step 7: Safely cross the crosswalk continuing to follow the signs to the **COURTESY VEHICLES & RIDESHARE PICKUP** location.





Step 8: Continue **STRAIGHT** following the **BLUE** line and signs to the **COURTESY VEHICLES & RIDESHARE PICKUP** location.





Step 9: You've made it! On your **RIGHT** you should notice a sign for the **COURTESY VEHICLES & RIDESHARE PICKUP.** Wait here while one of our welcoming team members arrives.



